
# GLASIMO<sup>®</sup> glass interiors





## MINI-CATALOGUE GLASS BALUSTRADE ON H-PROFILE POSTS

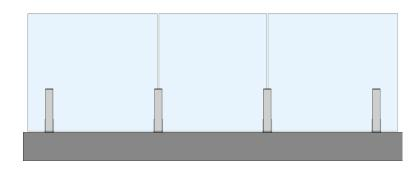
NEW ON THE MARKET

www.glasimo.eu

# H-PROFILE

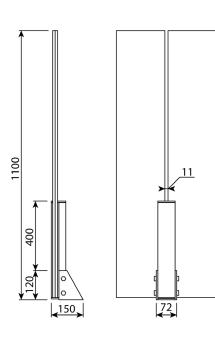
## **Minimalist design**

The aluminium posts are suitable for both indoor and outdoor installation. This material has very good anti-corrosive properties, thus ensuring that the appearance of the balustrade remains aesthetically pleasing for many years.




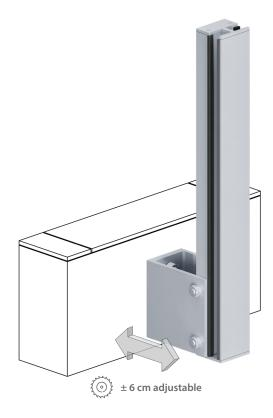


#### **TECHNICAL DRAWING**



#### **MOUNTING ACCESSORIES**

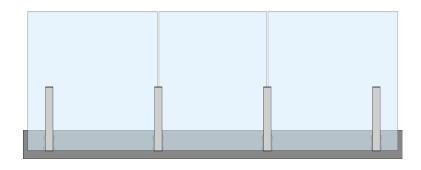




## H-PROFILE SIDE MOUNTING

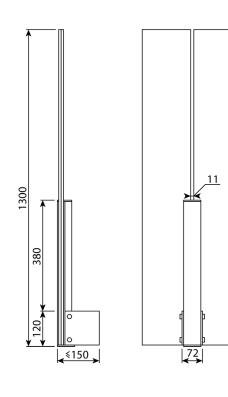
### Even more balcony space

Innovative post balustrade system offering a variety of solutions thanks to the adjustable elements used. The system has been designed with ease and speed of installation in mind.



Î	LOAD	GLASS THICKNESS	MAX. SPACING	WEIGHT 1 running metre	MATERIAL	SURFACE
	Up to 1 kN/m	12.76 mm 16.76 mm	1200 mm	Approx. 50-70 kg	Aluminium EN AW-6063	RAL color palette

#### **TECHNICAL DRAWING**



### **MOUNTING ACCESSORIES**



## ASSEMBLY PRESENTATION

## Side mounting of the H Profile





Fixing the steel plate to the balcony slab with suitable anchors.



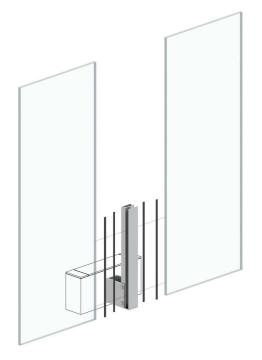
Mounting the post to the steel plate

Step II

with screws.



**Step III** Screwing on the bottom cap.



**Step IV** Mounting the gasket and the glass sheets.



**Step V** Mounting the top cap. The next step is to install the handrail on the glass.